CITY OF CHILLIWACK - MUN. DEV. BLDG PERMITS - MONTH-END REPORT NEIGHBOURHOODS								
	DE	СЕМВЕ	R 2023	2023 Year-to-Date				
	Permits	Units	Value	Permits	Units	Value		
Cattermole	0	0	\$0	0	0	\$0		
Chilliwack Mountain	1	0	\$0	16	21	\$10,608,034.16		
Chilliwack Proper	12	2	\$693,800	180	137	\$57,799,232.60		
Eastern Hillside	0	0	\$0	27	40	\$9,335,700		
Fairfield	2	1	\$200,000	27	9	\$3,768,199		
Greendale Proper	0	0	\$0	6	2	\$1,807,000		
Greendale Rural	0	0	\$0	39	9	\$10,546,925		
Little Mountain	4	0	\$0	8	4	\$2,695,000		
Majuba Hill	0	0	\$0	3	0	\$610,000		
Promontory	7	17	\$4,275,900	29	33	\$8,932,550		
Rosedale Proper	0	0	\$0	3	0	\$24,800		
Ryder Lake	0	0	\$0	13	10	\$4,973,000		
Sardis	8	1	\$1,984,950	88	107	\$36,838,321.94		
Valley North	1	1	\$700,000	47	6	\$10,240,506		
Valley South	0	0	\$0	23	5	\$5,264,400		
Vedder	3	0	\$170,000	85	174	\$38,224,701		
Village West	1	0	\$60,000	34	0	\$56,963,485		
Yarrow Proper	2	0	\$0	36	11	\$7,913,540		
Yarrow Rural	1	0	\$450,000	17	5	\$8,405,000		
TOTALS	42	22	\$8,534,650	681	573	\$274,950,394.70		

# **BUILDING PERMITS - DECEMBER 2023**

	DECEMBER 2023			2023 YEAR-TO-DATE			DECEMBER 2022			2022 YEAR TO-DATE		
RESIDENTIAL	PERMITS	UNITS	VALUE	PERMITS	UNITS	VALUE	PERMITS	UNITS	VALUE	PERMITS	UNITS	VALUE
New single family (fee simple)	2	3	1,100,000	71	104	42,639,084	2	4	1,025,000	91	136	57,560,029
New single family (strata)	0	0	0	28	46	13,182,700	2	3	974,000	26	43	11,469,660
First Nations Lease	0	0	0	0	0	0	0	0	0	0	0	0
New 2 family duplex (fee simple)	0	0	0	1	1	400,000	0	0	0	0	0	0
New 2 family duplex (strata)	0	0	0	0	0	0	0	0	0	3	6	1,620,000
New townhouses	4	17	4,275,900	13	45	11,863,120	0	0	0	13	49	12,544,110
New apartments	0	0	0	5	350	67,800,000	0	0	0	7	511	112,462,784
Mobile / manufactured homes	0	0	0	2	2	382,000	0	0	0	2	2	218,000
Secondary suites, TADs, etc.	1	1	45,000	5	5	170,000	0	0	0	8	8	269,500
Miscellaneous residential	10	1	819,200	201	20	19,966,446	6	1	805,000	206	38	25,615,230
TOTAL RESIDENTIAL	17	22	6,240,100	326	573	156,403,350	10	8	2,804,000	356	793	221,759,313
COMMERCIAL	PERMITS	M2	VALUE	PERMITS	M2	VALUE	PERMITS	M2	VALUE	PERMITS	M2	VALUE
New commercial buildings	1	596	1,555,750	10	17,902	49,364,380	0	0	0	5	22,451	23,798,358
Misc. commercial (additions, improvements, etc.)	1	0	150,000	74	53	17,430,430	3	0	252,000	64	977	16,169,010
Commercial Signs	3	0	78,800	76	0	715,849	2	0	4,435	62	0	1,282,853
TOTAL COMMERCIAL	5	596	1,784,550	160	17,955	67,510,659	5	0	256,435	131	23,428	41,250,221
INDUSTRIAL	PERMITS	M2	VALUE	PERMITS	M2	VALUE	PERMITS	M2	VALUE	PERMITS	M2	VALUE
New industrial buildings	0	0	0	4	15,432	32,550,000	1	1,955		8	19,349	21,082,858
Misc. industrial (additions, improvements, etc.)	1	0	60,000	15	137	1,335,000	0	0	0	7	427	675,000
TOTAL INDUSTRIAL	1	0	60,000	19	15,569	33,885,000	1	1,955	2,000,000	15	19,776	21,757,858
INSTITUTIONAL	PERMITS	M2	VALUE	PERMITS	M2	VALUE	PERMITS	M2	VALUE	PERMITS	M2	VALUE
New institutional buildings	0	0	0	0	0	0	0	0	0	1	0	118,000
Misc. institutional (additions, improvements, etc.)	0	0	0	6	906	6,250,000	1	0	25,000	7	0	4,145,000
TOTAL INSTITUTIONAL	0	0	0	6	906	6,250,000	1	0	25,000	8	0	4,263,000
AGRICULTURAL	PERMITS	M2	VALUE	PERMITS	M2	VALUE	PERMITS	M2	VALUE	PERMITS	M2	VALUE
New agricultural buildings	0	0	0	24	17,559	6,974,386	1	406	85,000	25	79,300	11,663,452
Misc. agricultural (additions, etc.)	1	159	450,000	18	7,732	3,927,000	0	0	0	15	32,534	5,926,377
TOTAL AGRICULTURAL	1	159	450,000	42	25,291	10,901,386	1	406	85,000	40	111,834	17,589,829
OTHER	PERMITS	Yr-to-date	2022 PRMT	2022 Yr-to-Date						BUIL DING	INSPECTION	3
Demolition	10		4	64							EMBER 2023	750
Service Permits	8	46	0	59							AR-TO-DATE:	10,381
Solving Commo		1 40		- 55							EMBER 2022	663
											AR-TO-DATE	11,317
								LVLE IL		·		
		DECEMBER 2	2023		2023 YEAR-	TO-DATE		DECEMBER	2022		2022 YEAR	TO-DATE

VALUE

274,950,394.70

PERMITS

UNITS

VALUE

5,170,435

PERMITS

UNITS

VALUE

306,620,221

PERMITS

UNITS

573

VALUE

8,534,650

PERMITS

MONTH-END TOTALS

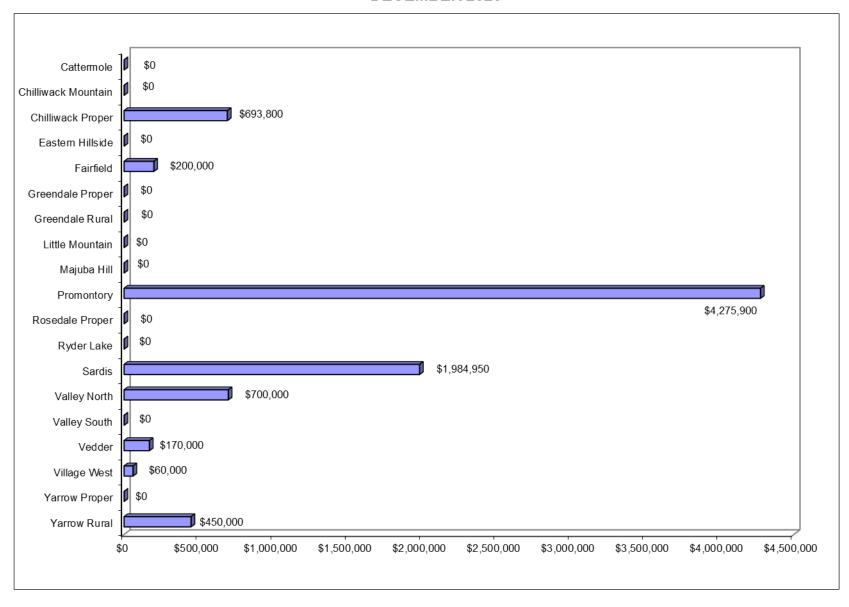
UNITS

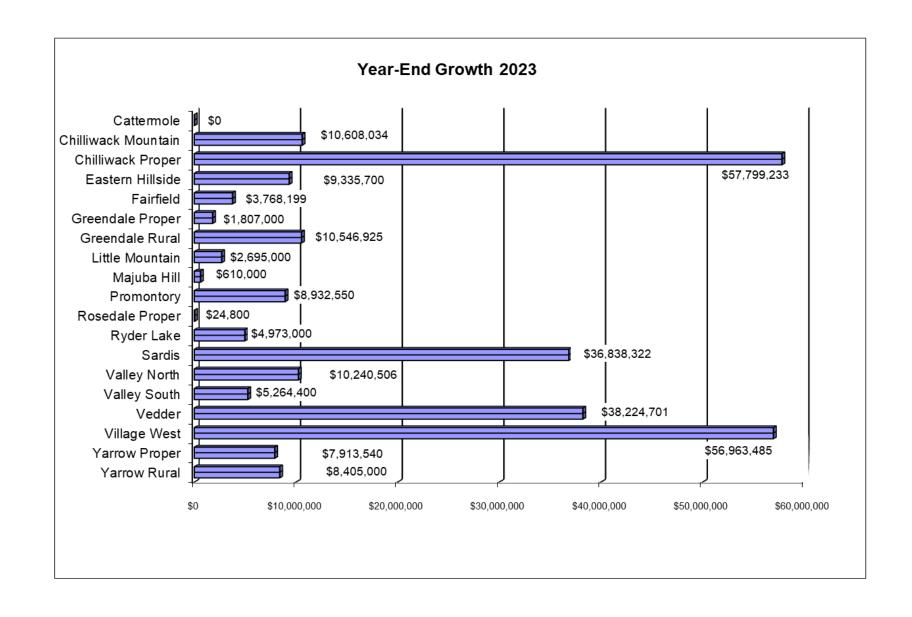
### BUILDING PERMITS REPORT December 2023

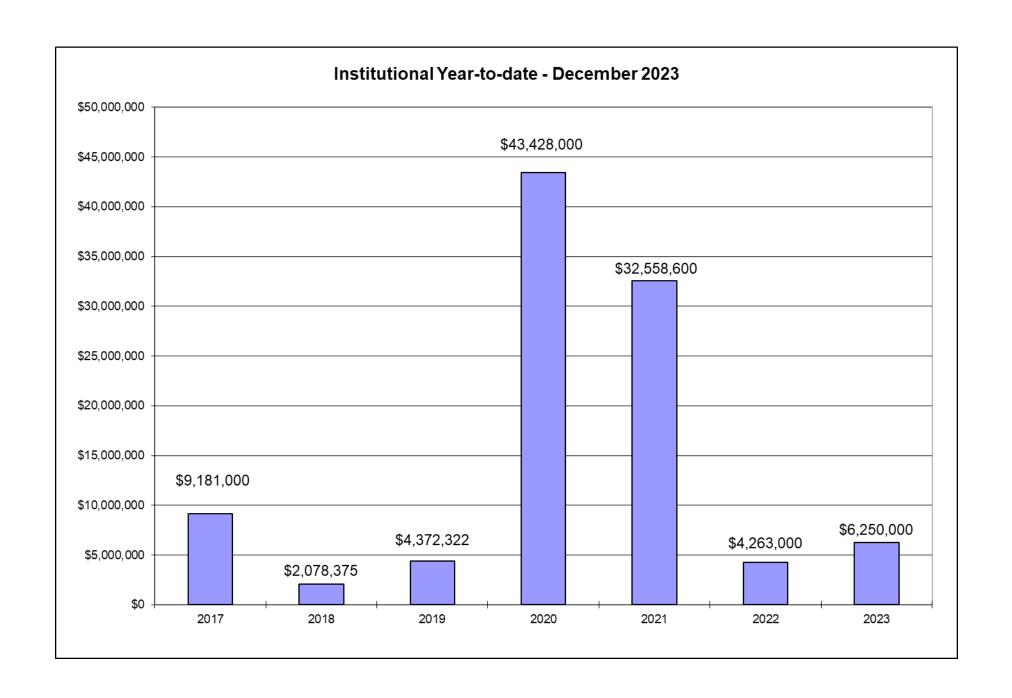
Single Family Dwellings   3	
0       New Two-Family Dwellings       0       \$         0       New Multi-Family Dwellings       0       \$         1       Mobile Homes, TADs, etc.       1       \$45,000         4       Townhouses       17       \$4,275,900         Area 3 - 46769 Hudson Rd - New Townhouse - Bldg A - \$2,008,500       Area 3 - 46769 Hudson Rd - New Townhouse - Bldg C - \$938,550       Area 3 - 46769 Hudson Rd - New Townhouse - Bldg D - \$578,250         10       Miscellaneous Residential Permits       1       \$819,200         1       New Commercial Permits       596       \$1,555,750         Area 2 - 45610 Luckakuck Way - New Commercial Building       \$       \$       \$	0
0       New Multi-Family Dwellings       0       \$         1       Mobile Homes, TADs, etc.       1       \$45,000         4       Townhouses       17       \$4,275,900         Area 3 - 46769 Hudson Rd - New Townhouse - Bldg A - \$2,008,500       Area 3 - 46769 Hudson Rd - New Townhouse - Bldg B - \$750,600       Area 3 - 46769 Hudson Rd - New Townhouse - Bldg D - \$578,250         10       Miscellaneous Residential Permits       1       \$819,200         1       New Commercial Permits       596       \$1,555,750         Area 2 - 45610 Luckakuck Way - New Commercial Building       \$1       \$1,555,750	
1	
4 Townhouses Area 3 - 46769 Hudson Rd - New Townhouse - Bldg A - \$2,008,500 Area 3 - 46769 Hudson Rd - New Townhouse - Bldg B - \$750,600 Area 3 - 46769 Hudson Rd - New Townhouse - Bldg C - \$938,550 Area 3 - 46769 Hudson Rd - New Townhouse - Bldg D - \$578,250  10 Miscellaneous Residential Permits  1 \$819,200  Area (M²)  New Commercial Permits 596 \$1,555,750 Area 2 - 45610 Luckakuck Way - New Commercial Building	-
Area 3 - 46769 Hudson Rd - New Townhouse - Bldg A - \$2,008,500 Area 3 - 46769 Hudson Rd - New Townhouse - Bldg B - \$750,600 Area 3 - 46769 Hudson Rd - New Townhouse - Bldg C - \$938,550 Area 3 - 46769 Hudson Rd - New Townhouse - Bldg D - \$578,250  10 Miscellaneous Residential Permits  1 \$819,200  Area (M²)  1 New Commercial Permits  596 \$1,555,750 Area 2 - 45610 Luckakuck Way - New Commercial Building	J
1 New Commercial Permits 596 \$1,555,756 Area 2 - 45610 Luckakuck Way - New Commercial Building	)
1 <b>New Commercial Permits</b> 596 \$1,555,750 Area 2 - 45610 Luckakuck Way - New Commercial Building	0
1 <b>New Commercial Permits</b> 596 \$1,555,750 Area 2 - 45610 Luckakuck Way - New Commercial Building	
	)
4 Miscellaneous Commercial Permits 0 \$150,000	O
0 New Industrial Permits 0 \$	0
1 Misc. Industrial Permits 0 \$60,00	
0 New Institutional Permits 0 \$	0
0 Miscellaneous Institutional Permits 0 \$	C
1 Agricultural Permits 159 \$450,000 Area 2 - 43721 Vedder Mtn Rd Whispering Horse Winery Tasting Room - \$450,000	Э
10 <b>Demolition Permits</b> N/A	
8 Service Permits N/A	
TOTAL PERMITS ISSUED 42	
TOTAL NUMBER DWELLING UNITS 22	
TOTAL AREA (M²) (NON-RESIDENTIAL) 755 TOTAL VALUE OF CONSTRUCTION \$8,534,650	

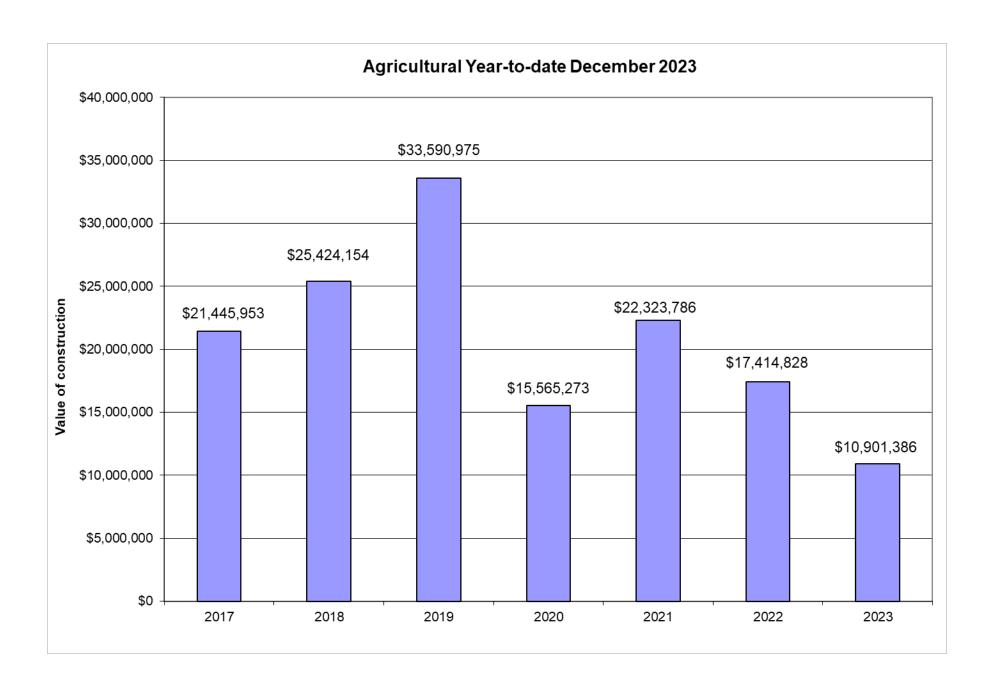
## City of Chilliwack – Month-End Building Permit Issuance Report December 2023

#### **DECEMBER 2023**









## City of Chilliwack – Month-End Building Permit Issuance Report December 2023

